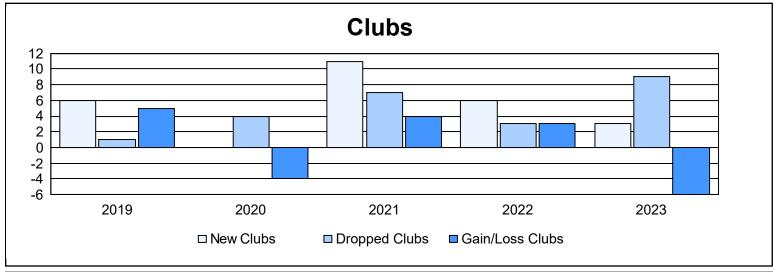
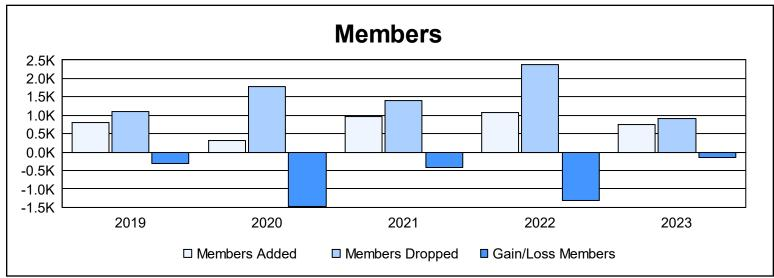
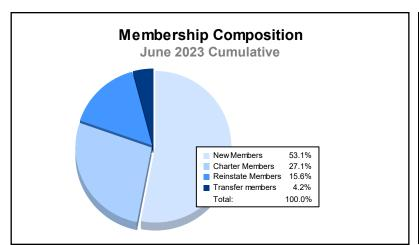
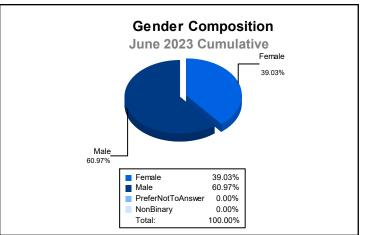
District 3231A3 As of June 2023 Cumulative

Year	New Clubs	Dropped Clubs	Gain/ Loss Clubs	New Members	Charter Members	Reinstate Members	Transfer Members	Total Member Added	Total Members Dropped	Gain/ Loss Members
2018-2019	6	1	5	466	248	55	45	814	1,114	-300
2019-2020	0	4	-4	219	24	51	11	305	1,781	-1,476
2020-2021	11	7	4	496	355	90	25	966	1,397	-431
2021-2022	6	3	3	589	311	57	107	1,064	2,375	-1,311
2022-2023	3	9	-6	394	201	116	31	742	901	-159
Average	5	5	0	433	228	74	44	778	1,514	-735









MBR0065 Page 2 of 2 9/8/2023 4:13:55PM